

SEMICONDUCTOR

200mW SOD-323 SURFACE MOUNT Small Outline Flat Lead Plastic Package High Voltage Switching Diode

Absolute Maximum Ratings T_A = 25°C unless otherwise noted

Symbol	Parameter	Value	Units	
P _D	Power Dissipation 200		mW	
V_{RRM}	Maximum Repetitive Reverse Voltage	aximum Repetitive Reverse Voltage 250		
T _{STG}	Storage Temperature Range	-65 to +150	°C	
TJ	Operating Junction Temperature	+150	°C	
I _{F (AV)}	Average Rectified Forward Current	200	mA	
I _{FSM}	I _{FSM} Non-repetitive Peak Forward Current Pulse Width = 1.0 Second Pulse Width = 1.0 µsecond		A A	

These ratings are limiting values above which the serviceability of the diode may be impaired.

SOD-323 Flat Lead

Green Product



Specification Features:

- Flat Lead SOD-323 Small Outline Plastic Package
- Surface Device Type Mounting
- Moisture Sensitivity Level 1
- RoHS Compliant
- Green EMC
- Matte Tin(Sn) Lead Finish
- Band Indicates Cathode

DEVICE MARKING CODE:

Device Type	Device Marking			
BAV19WS	S5			
BAV20WS	S6			
BAV21WS	S7			

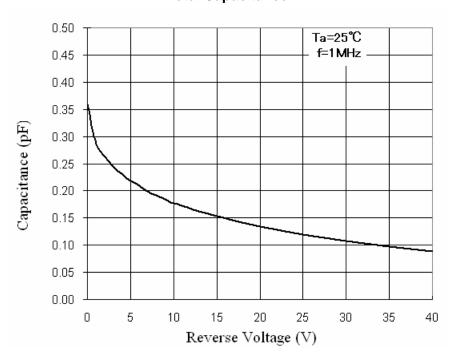
Electrical Characteristics $T_A = 25$ °C unless otherwise noted

Symbol	Parameter		Test Condition	Limits		Unit
			rest Condition	Min	Max	Oill
B _V	Breakdown Voltage	BAV19WS	I _R =100μA	120		Volts
		BAV20WS		200		Volts
		BAV21WS		250		Volts
I _R	Reverse Leakage Current	BAV19WS	V _R =100V		100	nA
		BAV20WS	V _R =150V		100	nA
		BAV21WS	V _R =200V		100	nA
V _F	Forward Voltage		I _F =100mA		1.0	Volts
			I _F =200mA		1.25	Volts
T _{RR}	Reverse Recovery Time		I _F =I _R =30mA			
			R _L =100Ω		50	nS
			I _{RR} =3mA			
С	Capacitance		V _R =0V, f=1M _{HZ}		5.0	pF

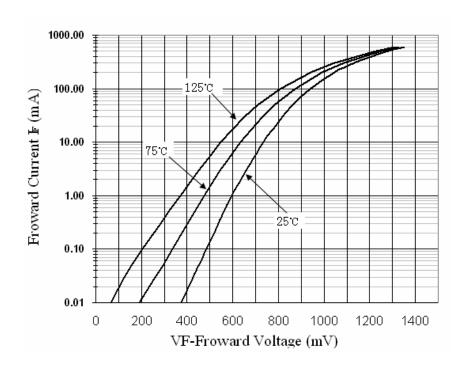


Typical Performance Characteristics

Total Capacitance

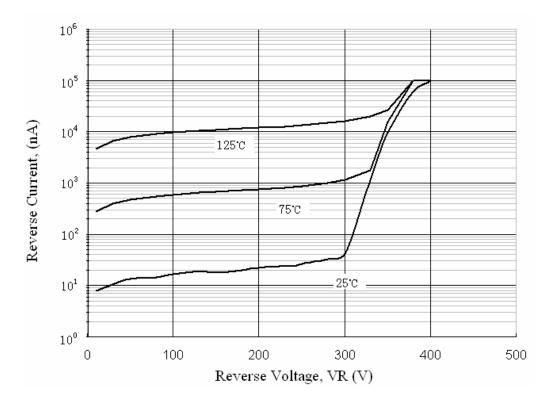


Forward Voltage vs Ambient Temperature



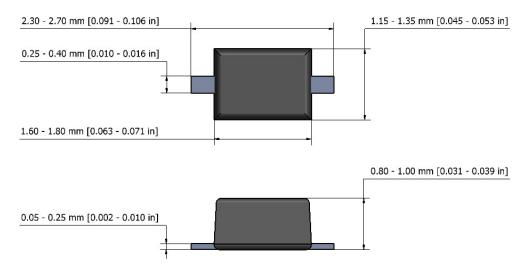


Reverse Current vs Reverse VoltageReverse





SOD-323 Package Outline



NOTE: The above package outline is similar to JEITA SC-90.

This datasheet presents technical data of Tak Cheong's Switching Diodes. Complete specifications for the individual devices are provided in the form of datasheets. A comprehensive Selector Guide is included to simplify the task of choosing the best set of components required for a specific application. For additional information, please visit our website http://www.takcheong.com.

Although information in this datasheet has been carefully checked, no responsibility for the inaccuracies can be assumed by Tak Cheong. Please consult your nearest Tak Cheong's sales office for further assistance.

Tak Cheong reserves the right to make changes without further notice to any products herein to further improve reliability, function or design, cost and productivity.

TAK CHEONG ® and are registered trademarks of Tak Cheong Electronics (Holdings) Co., Ltd.